

Sydney: (02) 9890 9111 Brisbane: (07) 3715 2200 Melbourne: (03) 9212 4422 Perth: (08) 9373 9999

sales@machineryhouse.com.au www.machineryhouse.com.au

TU-3008G - Opti-Turn Bench Lathe Package Deal

Ø300 x 700mm Turning Capacity - Ø38mm Spindle Bore 12 Geared Head Speeds 125 ~ 2400rpm & Includes Stand & Turning Kit

OPTIMUM°







Package Deal

Ex GST Inc GST \$4,490.00 \$4,939.00

Package Contents - SAVE \$242.00 (Inc)	
1 x L691 - TU-3008G Opti-Turn Bench Lathe	\$4,279.00
1 x L690 - ST-2506V Lathe Stand	\$495.00
1 x L0077 - L0077 Lathe Turning Tool Kit - 7 piece Inse	rt 1\$/198.00
1 x C290 - C290 Heavy Duty Drill Chuck - Keyed Type	\$99.00
1 x D443A - D443A 3MT x JT3 Drill Chuck Arbor	\$22.00
1 x C052 - C052 3MT Live Centre	\$88.00
Normal Price (Inc):	\$5,181.00

ORDER CODE:	k0012
MODEL:	TU-3008G - Package Deal
Swing Over Bed (mm):	300
Distance Between Centres (mm):	700
Spindle Bore (mm):	38
Swing In Gap (mm):	~
Swing Over Cross-slide (mm):	190
Digital Readout System Fitted:	Optional
Quick Change Toolpost Fitted:	Optional
Leadscrew Covers Fitted:	~
Taper Turning Attachment:	~
Coolant System:	~
Tool Height To Suit (mm):	16
Centre Height (mm):	150
Spindle Nose Size or Type:	D1-4
Bed Width (mm):	180
Headstock Spindle Taper (MT):	5
Tailstock Taper (MT):	3
Cross Slide Travel (mm):	150
Compound Slide Travel (mm):	65
Leadscrew Type:	Metric
Metric Cross Feed (X-Axis) (mm/rev):	0.01 ~0.10
Imperial Cross Feed (X-Axis) (inch/rev):	~
Metric Longitudinal Feed (Z-Axis) (mm/rev):	0.085 - 0.83
Imperial Longitudinal Feed (Z-Axis) (inch/rev):	~
Metric Thread Steps & Pitch (No. / mm):	18 (0.2 - 3.5)
Imperial Thread Steps & TPI (No. / TPI):	21 (8 - 56")
3 Jaw Chuck Diameter (mm):	160
4 Jaw Chuck Diameter (mm):	Optional
Spindle Steps / Speeds (No. / rpm):	12 (125 - 2400)
Motor Power (kW / hp):	1.5 / 2
Voltage / Amperage (V / amp):	240 / 10
Nett Weight (kg):	365

Description

This new TU-3008G model geared head lathe of very modern design has many convenient facilities ideal for the enthusiastic model engineer for small component manufacturer. A very rigid 180mm cast iron bed width, induction hardened and ground slideways gives a high level of precision turning. The lathe capacity is 700mm between the centres and 300mm swing over the bed and with a generous 38mm spindle bore allowing larger stock to be placed through the headstock. The workhorse that drives this lathe has an upgraded powerful 2hp (1.5kW) motor providing smooth running.



Sydney: (02) 9890 9111 Brisbane: (07) 3715 2200 Melbourne: (03) 9212 4422 Perth: (08) 9373 9999

sales@machineryhouse.com.au www.machineryhouse.com.au

Product Brochure For K0012

Other very useful features included are cross and longitudinal power feeds that's not normally found of small conventional lathes, quick lock tailstock and both metric and imperial thread cutting, ranging from 8-56 tpi or 0.2-3.5mm pitch. Also included are a 4-way indexing tool post with 16mm tool shank capacity, fine adjustment on the tailstock for taper turning and the rear splash guard. A 160mm 3-jaw chuck with reverse jaws is also supplied. There are many additional options available including a milling head (BF-16AV) or (BF-20AV) to turn this machine into a very capable all round machining centre.

Features

- Geared headstock for quick change of 12 spindle speeds 125-2400rpm Ribbed prism bed made of grey cast iron Inductively hardened and ground bed guideways Automatic cross & longitudinal power feeds Spindle nose accuracy 0.009mm 3 Jaw chuck running accuracy 0.04mm D1-4 camlock spindle for quick chuck changes Forward & reverse spindle direction switch Oils sight glass on head-stock & gearbox

- Oils sight glass on head-stock & gearbox
- Change gears for metric and imperial thread cutting
- Enclosed feed and threading gearbox Belt cover with tamper proof safety micro switch
- Heavy duty rotating safety chuck guard with micro switch
- Sliding tool post safety guard Cross slide & bed length are designed to fit Optimum DRO scales

Includes

- TU-3008G Opti-Turn Bench Lathe (L691)
- ST-2506V Lathe Stand (L690)
- 7 piece Lathe Turning Tool Kit Insert Type (L0077)
- Heavy Duty Drill Chuck Keyed Type (C290) 3MT x JT3 Drill Chuck Arbor (D443A)
- 3MT Live Centre (C052)
- Change gears for metric & Imperial thread cutting
- Chuck guard
- Toolpost guard
- 2 dead centres
- 3-jaw chuck with reversible jaws
- Swarf drip tray
- Rear splash guard

Optional Accessories

- 200mm 4 jaw independent chuck C252 Travelling steady L6917 Fixed steady L6916

Specific Features



Front View







Shown with Optional Stand L690 Top View Shown with Optional Stand L690 Left View

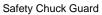
Right Front View



Sydney: (02) 9890 9111 Brisbane: (07) 3715 2200 Melbourne: (03) 9212 4422 Perth: (08) 9373 9999

sales@machineryhouse.com.au www.machineryhouse.com.au







Safety Chuck Guard Open Position Headstock Controls





Spindle Speed Levers and Speed Chart



Headstock Controls



Top View Saddle and Chuck



Spindle Direction and Emergency Stop Switches On Off Switch





38mm Through Spindle Bore



4 Way Toolpost



Saddle Left View



Saddle Front View



Saddle Right View



Saddle Rear View



Safety Cutter Guard Left



Safety Cutter Guard Right



Sydney: (02) 9890 9111 Brisbane: (07) 3715 2200 Melbourne: (03) 9212 4422 Perth: (08) 9373 9999

sales@machineryhouse.com.au www.machineryhouse.com.au



Safety Cutter Guard Tilted Down



Feed and Thread Engagement Levers Swivel Compound Slide





Thread Chasing Dial



Saddle Handwheel Graduations



Compound Slide Hand Wheel



Cross Feed Hand Wheel Graduations



Tailstock



Tailstock Quill Graduations



Tailstock Horizontal Adjustment



Tailstock Hand Wheel



Ground and Hardened Bed



Change Gears





Slides Ready For Mounting of DRO Scales Mounting Point for Optional Milling Head Parts Included





Sydney: (02) 9890 9111 Brisbane: (07) 3715 2200 Melbourne: (03) 9212 4422 Perth: (08) 9373 9999

sales@machineryhouse.com.au www.machineryhouse.com.au

Recommended Accessories

K149

Opti-Turn Lathe & Mill Drill Combination Package Deal

L690

Lathe Stand

C252

4 Jaw Independent Lathe Chuck

L6917

Lathe Steady - Travelling









L6916

Lathe Steady - Fixed

M647

Opti-Mill Head Attachment -Geared & Tilting Head D695

3-Axis Optimum Digital Readout Counter - 1µm

D694

1500mm Optimum Magnetic Digital Readout Scale











Sydney: (02) 9890 9111 Brisbane: (07) 3715 2200 Melbourne: (03) 9212 4422 Perth: (08) 9373 9999

sales@machineryhouse.com.au www.machineryhouse.com.au

Product Brochure For K0012

P235

Coolant Pump & Tank

L017

Right Hand Turning Tool Holder

L018

Left Hand Turning Tool Holder

L0077

Lathe Turning Tool Kit - 7 piece











L451 Lathe Turning Tool Kit - 3 piece Insert Type

L457

Lathe Threading Tool Kit - Insert Type

L465

Professional Lathe Parting Tool Kit - Insert Type

C052

3MT Live Centre









C290

Heavy Duty Drill Chuck - Keyed Type

D443A

3MT x JT3 Drill Chuck Arbor

D1272

Metric Precision HSS Drill Set - 25 Piece

D1282

Imperial Precision HSS Drill Set - 29 Piece











Brisbane: (07) 3715 2200 Melbourne: (03) 9212 4422 Perth: (08) 9373 9999

Sydney: (02) 9890 9111

sales@machineryhouse.com.au www.machineryhouse.com.au

Product Brochure For K0012

D126

Metric Precision HSS Drill Set - 170 Pieces

S090A

Soluble Metal Cutting Fluid - 1

S090

Soluble Metal Cutting Fluid - 5

S076

Cutting Tool Lubricant Fluid -









S077

Drilling, Tapping & Cutting Tool Lubricant Spray - 400g

S075

Cutting Tool Lubricant Paste -

S074

Cutting Tool Lubricant Paste -

L341

Fitting and Machining Technical

Book









L3455

Professional Sheet Metal Fabrication Book

L300


Magnetic Swarf Remover

M9991

Magnetic Floor Sweeper

M800

Rubber Mat - Anti-Fatigue











Perth: (08) 9373 9999

sales@machineryhouse.com.au www.machineryhouse.com.au

Sydney: (02) 9890 9111 Brisbane: (07) 3715 2200 Melbourne: (03) 9212 4422

Product Brochure For K0012

M805

Rubber Mat - Anti-Fatigue


O000

SpillFix Universal Organic Absorbent O000A

Natural Zeolite Absorbent

O043

Rust & Corrosion Preventive - Penetrant & Lubrication









O042 General Purpose Lubricant & Corrosion Inhibitor O040

Rust & Corrosion Preventive - Penetrant & Lubrication

O044

Rust & Corrosion Preventive - Penetrant & Lubrication





