

Sydney: (02) 9890 9111 Brisbane: (07) 3715 2200 Melbourne: (03) 9212 4422 Perth: (08) 9373 9999

sales@machineryhouse.com.au www.machineryhouse.com.au

CL-100A - Centre Lathe

Ø660 x 2000mm Turning Capacity - Ø105mm Spindle Bore Includes Digital Readout System, Quick Change Toolpost & Taper **Turning Attachment**











Ex GST Inc GST \$31,450.00 \$34,595.00

ORDER CODE:	L627D
MODEL:	CL-100A
Swing Over Bed (mm):	660
Distance Between Centres (mm):	2000
Spindle Bore (mm):	105
Swing In Gap (mm):	900
Swing Over Cross-slide (mm):	440
Digital Readout System Fitted:	Yes
Quick Change Toolpost Fitted:	Yes
Leadscrew Covers Fitted:	Yes
Taper Turning Attachment:	Yes
Coolant System:	Yes
Tool Height To Suit (mm):	25
Centre Height (mm):	330
Spindle Nose Size or Type:	D1-8 Camlock
Bed Width (mm):	400
Headstock Spindle Taper (MT):	7
Tailstock Taper (MT):	5
Cross Slide Travel (mm):	368
Compound Slide Travel (mm):	230
Leadscrew Type:	Metric
Metric Cross Feed (X-Axis) (mm/rev):	0.044 - 1.48
Imperial Cross Feed (X-Axis) (inch/rev):	~
Metric Longitudinal Feed (Z-Axis) (mm/rev):	0.022 - 0.74
Imperial Longitudinal Feed (Z-Axis) (inch/rev):	~
Metric Thread Steps & Pitch (No. / mm):	54 (0.45 - 120)
Imperial Thread Steps & TPI (No. / TPI):	54 (7/16 - 80)
3 Jaw Chuck Diameter (mm):	325
4 Jaw Chuck Diameter (mm):	400
Spindle Steps / Speeds (No. / rpm):	16 (25 - 1600)
Motor Power (kW / hp):	7.5 / 10
Voltage / Amperage (V / amp):	415
Nett Weight (kg):	3400

Features

- 2 Axis digital readout system
- Taper turning attachment fitted to saddle
- Triple bearings supporting headstock spindle
- Spindle clutch to allow operator to switch between forward & reverse without shutting motor down
- Quick change toolpost with additional holders
- Adjustable taper roller bearings providing spindle accuracy
 Precision 'V'-beds & headstock gears are all hardened & ground
- Multiple discs forward and reversing clutch system
- Overload protection on drive motor and coolant system
- Universal enclosed gearbox incorporating metric & imperial thread capabilities
- Foot operated spindle brake with safety cut out switch
- X & Z axis rapid traverse selection lever incorporated on the saddle @ 4.5m/min
- 400mm wide induction hardened heavy duty cast iron bed
- Removable gap bed allowing work piece to swing up to 900mm
- Adjustable micro saddle length stop for repetition work
- Cross slide handle disengages when auto feed is used
- Saddle hand wheel disengages when auto feed is used
- Adjustable clutch for auto feeds protects machine from overloading during machining
- Chuck guard fitted with safety micro switch
- Micro switch on side access door Powered longitudinal and cross feeds



sales@machineryhouse.com.au www.machineryhouse.com.au

Product Brochure For L627D

- Metric / imperial calibrated feed dials
- Coolant system with flexible hose enabling flow control & direction
- Oil sight glass for head stock and gearbox & apron
- Lubrication pump on saddle oiling slides
- Low voltage halogen work light
- D1-8 camlock spindle for quick chuck removal 16 spindle speeds 25-1600rpm
- Large 105mm spindle bore
- 7.5kW / 10HP 415V main motor

Includes

- 2 Axis digital readout system

- Taper turning attachment
 Leadscrew covers
 325mm 3-jaw chuck with reverse jaws
 400mm 4-jaw chuck

- Face plate
 Ø20 Ø190mm fixed steady with roller bearings
 Ø190 Ø380mm fixed steady with roller bearings
- Travelling steady
- Dead centres
 Thread chasing dial
- Foot brake
- Coolant system
- Work light
- Rear splash guard
- Spindle reducing bush

Specific Features



Digital Readout



Quick Change Toolpost



Taper Turning Attachment



Leadscrew Covers



Rapid Traverse Selection Lever On Saddle



Head Stock



Spindle Speed Controls



Spindle Speeds



Sydney: (02) 9890 9111 Brisbane: (07) 3715 2200 Melbourne: (03) 9212 4422 Perth: (08) 9373 9999

sales@machineryhouse.com.au www.machineryhouse.com.au



Gearbox Controls



Feed Charts



Thread Charts



Chuck Guard



Removable Bed



Micro Adjustable Saddle Stop




Ground and Hardened Bed



3 Point Fixed Steady



2 Point Travelling Steady



Foot Brake



Saddle Left View



Saddle Front View



Saddle Right View



Coolant Nozzle And Worklight



Compound Slide




Compound Slide Dial



Sydney: (02) 9890 9111 Brisbane: (07) 3715 2200 Melbourne: (03) 9212 4422 Perth: (08) 9373 9999

sales@machineryhouse.com.au www.machineryhouse.com.au



Compound Slide Angle Scale



Cross Slide Dial



Power Control Panel On Saddle



Saddle Hand Wheel



Saddle Dial



One Shot Lubrication



Thread Chasing Dial



Spindle Engage Lever



Tailstock



Tailstock Rear View



Sydney: (02) 9890 9111 Brisbane: (07) 3715 2200 Melbourne: (03) 9212 4422 Perth: (08) 9373 9999

sales@machineryhouse.com.au www.machineryhouse.com.au

Recommended Accessories

L296
Quick Change Toolpost

L048
Right Hand Turning Tool Holder

L049 Left Hand Turning Tool Holder L041
Right Hand Turning Tool Holder









L042 Left Hand Turning Tool Holder L453 Lathe Turning Tool Kit - 3 piece Insert Type L459
Lathe Threading Tool Kit - Insert Type

L467
Professional Lathe Parting Tool
Kit - Insert Type











sales@machineryhouse.com.au www.machineryhouse.com.au

Product Brochure For L627D

C047

5MT Pipe Centre - 70° Cone

C290

Heavy Duty Drill Chuck - Keyed

C294

Industrial Drill Chuck - Keyless Type

D454A

4MT x JT3 Drill Chuck Arbor









D425 Drill Sleeve - Morse Taper D424 Drill Sleeve - Morse Taper D422 Drill Sleeve - Morse Taper S090A Soluble Metal Cutting Fluid - 1 Litre









S090 Soluble Metal Cutting Fluid - 5 Litre S076

Cutting Tool Lubricant Fluid - 500ml

S077

Drilling, Tapping & Cutting Tool Lubricant Spray - 400g S075

Cutting Tool Lubricant Paste - 200g











sales@machineryhouse.com.au www.machineryhouse.com.au

Product Brochure For L627D

S074

Cutting Tool Lubricant Paste -



Soluble Metal Cutting Fluid - 20



Lathe Leadscrew Cover Kit

L300

Magnetic Swarf Remover









M9991

Magnetic Floor Sweeper

A358

Sky Hook Lifting Device

A358A

Chuck Hook

M800

Rubber Mat - Anti-Fatigue









M805

Rubber Mat - Anti-Fatigue

O000


SpillFix Universal Organic Absorbent

O000A

Natural Zeolite Absorbent

O043

Rust & Corrosion Preventive - Penetrant & Lubrication











sales@machineryhouse.com.au www.machineryhouse.com.au

Product Brochure For L627D

O042

General Purpose Lubricant & Corrosion Inhibitor

O040

Rust & Corrosion Preventive - Penetrant & Lubrication

O044

Rust & Corrosion Preventive - Penetrant & Lubrication





