

# TU-2506V - Opti-Turn Bench Lathe

Ø250 x 550mm Turning Capacity - Ø26mm Spindle Bore Electronic Variable Speeds 150 ~ 2500rpm



**OPTIMUM**<sup>®</sup>



Sydney:	(02)	9890	9111
Brisbane:	(07)	3715	2200
Melbourne:	(03)	9212	4422
Perth:	(08)	9373	9999

sales@machineryhouse.com.au www.machineryhouse.com.au

Ex GST	Inc GST
\$2,290.00	\$2,519.00

ORDER CODE:	L689
MODEL:	TU-2506V
Swing Over Bed (mm):	250
Distance Between Centres (mm):	550
Spindle Bore (mm):	26
Swing In Gap (mm):	~
Swing Over Cross-slide (mm):	150
Digital Readout System Fitted:	Optional
Quick Change Toolpost Fitted:	Optional
Leadscrew Covers Fitted:	~
Taper Turning Attachment:	~
Coolant System:	~
Tool Height To Suit (mm):	10
Centre Height (mm):	125
Spindle Nose Size or Type:	Fixed
Bed Width (mm):	135
Headstock Spindle Taper (MT):	4
Tailstock Taper (MT):	2
Cross Slide Travel (mm):	110
Compound Slide Travel (mm):	70
Leadscrew Type:	Metric
Metric Cross Feed (X-Axis) (mm/rev):	~
Imperial Cross Feed (X-Axis) (inch/rev):	~
Metric Longitudinal Feed (Z-Axis) (mm/rev):	0.07 - 0.4
Imperial Longitudinal Feed (Z-Axis) (inch/rev):	~
Metric Thread Steps & Pitch (No. / mm):	21 (0.2 - 4)
Imperial Thread Steps & TPI (No. / TPI):	21 (8 - 56")
3 Jaw Chuck Diameter (mm):	125
4 Jaw Chuck Diameter (mm):	Optional
Spindle Steps / Speeds (No. / rpm):	Variable (150 - 2500)
Motor Power (kW / hp):	1.2 / 1.6
Voltage / Amperage (V / amp):	240 / 10
Nett Weight (kg):	156

#### Description

This compact lathe of very modern design has many convenient facilities ideal for the enthusiastic model engineer for small component manufacturer. A very rigid induction hardened cast iron bed with ground slideways gives a high level of precision turning. The lathe capacity is 550mm between the centres and 250mm swing over the bed. This model has a 1200W DC high power motor providing smooth running. A standard feature is the full electronic speed control dial with digital read-out display for the spindle speed.

Other very useful features included are longitudinal power feed, quick lock tailstock and both metric and imperial thread cutting, ranging from 8-56 tpi or 0.2-4mm. Also included are a 4-way indexing tool post with 10mm tool shank capacity, fine adjustment on the tailstock for taper turning and the rear splash guard. A 125mm 3-jaw chuck with reverse jaws is also supplied, the headstock spindle being through bored to 26mm diameter. There are many additional options available including a milling head (BF-16AV) or (BF-20AV) to turn this machine into a very capable all round machining centre.

#### Features

- Electronic infinitely variable speed 150-2500rpm Easy to read digital readout speed display Ribbed prism bed made of grey cast iron Inductively hardened and ground bed guideways

- Spindle nose accuracy 0.009mm 3 Jaw chuck running accuracy 0.04mm
- Forward & reverse spindle direction switch Automatic longitudinal feed



Sydney: (02) 9890 9111 Brisbane: (07) 3715 2200 Melbourne: (03) 9212 4422 Perth: (08) 9373 9999

sales@machineryhouse.com.au www.machineryhouse.com.au

### Product Brochure For L689

- Metric & Imperial thread cutting
- ٠
- Enclosed feed and threading gearbox Cross slide & bed length are designed to fit Optimum DRO scales .

#### Includes

- Change gears for metric & Imperial thread cutting •
- Chuck guard •
- Toolpost guard
- Dead Centre
- 3-jaw chuck with reversible jaws
- Swarf tray Rear splash guard •

### **Specific Features**



Stand Sold Separately Shown With Optional Stand



Front View with Optional Stand

- GERMAN'

MASCHINEN

3 Jaw Chuck



Left View with Optional Stand



Headstock Controls



Saddle Left View




в

Safety Chuck Guard

M



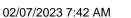
Saddle Front View



Electronic Variable Speed Dial



**Controls Switches** 





Sydney: (02) 9890 9111 Brisbane: (07) 3715 2200 Melbourne: (03) 9212 4422 Perth: (08) 9373 9999

sales@machineryhouse.com.au www.machineryhouse.com.au



Saddle Right View



Compound Slide Hand Wheel




Toopost and Safety Guard



Thread Chasing Dial



Cross Feed Hand Wheel



Thread Chasing Indicator Table



Saddle Hand Wheel



Feed Engagement Lever



Compound Slide



Tailstock Quill Hand Wheel



Tailstock



Induction Hardened and Ground Bed S



Tailstock Quil



Stand Drawers



Tailstock Adjustment



Stand Cupboard



Sydney: (02) 9890 9111 Brisbane: (07) 3715 2200 Melbourne: (03) 9212 4422 Perth: (08) 9373 9999

sales@machineryhouse.com.au www.machineryhouse.com.au



Includes Dead Centres, Chuck Keys & Tools

### **Recommended Accessories**

K147 Opti-Turn Lathe & Mill Drill Combination Package Deal M647 Opti-Mill Head Attachment -Geared & Tilting Head



L291 Quick Change Toolpost









C232 4 Jaw Independent Lathe Chuck

L6893 Back Plate

L6897 Lathe Steady - Travelling L6896 Lathe Steady - Fixed





#### D695

3-Axis Optimum Digital Readout Counter - 1µm D694 1500mm Optimum Magnetic Digital Readout Scale P235 Coolant Pump & Tank L276 Mini Vertical Mill Slide









L072 HSS Turning Tool Set - 4 piece

L0055 Lathe Turning Tool Kit - 5 piece Insert Type

L012 Right Hand Turning Tool Holder

L0121 Left Hand Turning Tool Holder









L020 Right Hand Boring Bar

C050 2MT Live Centre C290 Heavy Duty Drill Chuck - Keyed Type

D442A 2MT x JT3 Drill Chuck Arbor



Sydney: (02) 9890 9111 Brisbane: (07) 3715 2200 Melbourne: (03) 9212 4422 Perth: (08) 9373 9999

sales@machineryhouse.com.au www.machineryhouse.com.au



Sydney: (02) 9890 9111 Brisbane: (07) 3715 2200 Melbourne: (03) 9212 4422 Perth: (08) 9373 9999

sales@machineryhouse.com.au www.machineryhouse.com.au

### D1272

Metric Precision HSS Drill Set -25 Piece

D1282 Imperial Precision HSS Drill Set - 29 Piece

D126 Metric Precision HSS Drill Set -170 Pieces

S090A Soluble Metal Cutting Fluid - 1 Litre









S090 Soluble Metal Cutting Fluid - 5 Litre

S076 Cutting Tool Lubricant Fluid -500ml



S077 Drilling, Tapping & Cutting Tool Lubricant Spray - 400g S075 Cutting Tool Lubricant Paste -200g






L341





S074 Cutting Tool Lubricant Paste -500g





Fitting and Machining Technical Book

L3455 Professional Sheet Metal Fabrication Book





Magnetic Swarf Remover

L300



M9991 Magnetic Floor Sweeper M800 Rubber Mat - Anti-Fatigue M805 Rubber Mat - Anti-Fatigue O000 SpillFix Universal Organic Absorbent

Sydney: (02) 9890 9111

Perth: (08) 9373 9999


Brisbane: (07) 3715 2200 Melbourne: (03) 9212 4422

sales@machineryhouse.com.au

www.machineryhouse.com.au









O000A Natural Zeolite Absorbent



O044 Rust & Corrosion Preventive -Penetrant & Lubrication



Rust & Corrosion Preventive -Penetrant & Lubrication

LUID

POWERFUL RUST & CORROSION PROTECTION

O043

O042 General Purpose Lubricant & Corrosion Inhibitor

### O040

Rust & Corrosion Preventive -Penetrant & Lubrication







02/07/2023 7:42 AM