

Product Brochure For P9031

Sydney: (02) 9890 9111 Brisbane: (07) 3715 2200 Melbourne: (03) 9212 4422 Perth: (08) 9373 9999

sales@machineryhouse.com.au www.machineryhouse.com.au

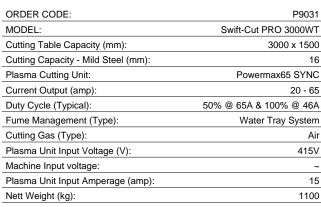
Swiftcut PRO 3000WT - CNC Plasma Cutting Table

3000 x 1500mm Water Table System

Hypertherm Powermax65 SYNC - Cuts up to 16mm Mild Steel Plate

Ex GST Inc GST \$43,950.00 \$48,345.00















Description

With a 3000 x 1500mm cutting area, the Swift-Cut PRO 3000 is a feature packed plasma cutting table with the ability and power to cut for as long as required. With a robust steel fully welded frame and free standing operators console, making it ideal for workshops, metal fabricators, educational establishments, designers and artists.

With gantry parking to allow a full sheet to be loaded overhead and a dropped rail for ease of loading, not to mention the simple on-going maintenance, the Swift-Cut PRO 3000 really is the answer to all your cutting needs.

SOFTWARE: Standard Version

- Auto Arc voltage capture and regulation to automatically adjust the cut settings to suit varied material characteristics
- Program recovery function automates starting part way through a program
- Sheet Trim function to easily trim off excess skeleton
- G code browser & editor for the novice operator
- G code favourites user customised
 DXF, DWG & JPEG photo import function
- 3D part Viewer
- Advanced importer with ability to re-export and save the filtered DXF
- 5 user assigned reference points for jigs and fixtures
- Sheet rotation function
- Automatic lead in / out of cut paths

- Pury run capability for testing prior to cutting
 Parametric shapes library with over 80 shapes
 Automatic cutting consumable recommendations based on material and thickness
 Manual nesting of parts
 Team viewer software for remote support

SOFTWARE: Advanced Version (Optional Extra) • All of the Standard version features

- Automatic nesting parts for economical sheet usage
 Automatic Part in part nesting Nests parts in scrap areas to fully utilise sheet

HYPERTHERM SYNC™ PLASMA:
The Powermax65 SYNC™ is a next-generation professional grade air plasma cutter that dramatically simplifies system operation for cutting. Features automated system process set-up via advanced RFID-enabled SmartSYNC™ torches and a revolutionary single-piece cartridge consumable that provides trackable utilisation data. The Powermax65 SYNC maximizes productivity through reductions in downtime, optimised cut quality performance and streamlined consumable inventory management.



Product Brochure For P9031

Sydney: (02) 9890 9111 Brisbane: (07) 3715 2200 Melbourne: (03) 9212 4422 Perth: (08) 9373 9999

sales@machineryhouse.com.au www.machineryhouse.com.au

Features

- Fully fabricated and welded steel frame
- Water tray for efficient control of sparks and fumes with removable stainless steel splash guards for side rail protection
- Dropped rails for ease of loading full sheets
- Gantry parking to allow full sheet to be loaded overhead
- Linear guideways for fast accurate motion
- High speed axis motors with closed loop feedback (encoder) for accuracy and reliability
- Dual motor drive Y-axis
- Rack and pinion drive system
- 360 Degree Breakaway head eliminates damage to torch and improves safety
- Laser guide for easy sheet positioning
 Free-Standing Operators Console with LCD TOUCHSCREEN control
- Cut metal up to 25mm thick depending on the Hypertherm Powermax unit selected
- Soft sense Digital Torch-Height Control (DTHC) Quick response for improved cut quantity and improved torch consumable life. This unique touch sensing is so soft and accurate even the thinnest sheet metal will not deflect while sensing.
- Dynamic Cut Control (DCC) is available on all Swiftcut PRO machines, This feature enables Software control of cutting amps and air pressure, Error messages, air pressures and critical data from the plasma unit is displayed on Swiftcut control screen for operator convenience, On the fly arc voltage, air pressure and cutting speed control ensures the highest quality cut at all times. INDUSTRY 1st UNIQUE TO SWIFT-CUT

 Optional Accessories

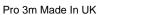
- SwiftMark marker unit Integrated pneumatic marker. Can be used to automatically mark text, fold lines and centre marks on components prior to profiling to avoid costly second operations. Great for part numbering or serial numbering of parts. Advanced upgrade Swiftcam software upgrade



Specific Features



Console





Initial Height Sense



Optional Engraver Shown





Product Brochure For P9031

Sydney: (02) 9890 9111 Brisbane: (07) 3715 2200 Melbourne: (03) 9212 4422 Perth: (08) 9373 9999

sales@machineryhouse.com.au www.machineryhouse.com.au









Head Gantry

Gantry Safety-Cover

Linear Rail Rack-Side

Side Rail Head




HYPERTHERM Powermax65 SYNC

Recommended Accessories

P9056 SwiftCAM Advanced Software Upgrade P9064 Swift-Marker Pro 2020 P799 Plasma Water Table Fluid C525 Industrial Pilot Air Compressor











Sydney: (02) 9890 9111 Brisbane: (07) 3715 2200 Melbourne: (03) 9212 4422 Perth: (08) 9373 9999

sales@machineryhouse.com.au www.machineryhouse.com.au

Product Brochure For P9031

C5451

Refrigerated Compressed Air Dryer



SmartSYNC™ Cartridge - FineCut©

P8232

SmartSYNC™ Cartridge - 45A

P8233

SmartSYNC™ Cartridge - 65A









AP0001

Air filter element - Internal filter Powermax

P8081

Hypertherm Eliminizer Filter -Replacement filter element

AP0021

Hypertherm O-Ring

AP0022

Hypertherm Contact ring









AP0007

Hypertherm O-Ring Lube

C4620

Hypertherm Powermax65®



