

Sydney: (02) 9890 9111 Brisbane: (07) 3715 2200 Melbourne: (03) 9212 4422 Perth: (08) 9373 9999

sales@machineryhouse.com.au www.machineryhouse.com.au

AL-336 - Centre Lathe & Tooling Package Deal

Ø300 x 900mm Turning Capacity - Ø38mm Spindle Bore 18 Geared Head Speeds 65 ~ 1810rpm, Includes Light, Foot Brake, Coolant System, Cabinet Stand & Tooling Package











Package Deal

Ex GST Inc GST \$6,250.00 \$6,875.00

Package Contents - SAVE \$275.00 (Inc)		
1 x L682 - AL-336 Centre Lathe	\$6,149.00	
1 x L450 - L450 Lathe Turning Tool Kit - 3 piece Insert	Тур\$319.00	
1 x L456 - L456 Lathe Threading Tool Kit - Insert Type	\$264.00	
1 x L464 - L464 Professional Lathe Parting Tool Kit - Inser\$209.00		
1 x C052 - C052 3MT Live Centre	\$88.00	
1 x D443A - D443A 3MT x JT3 Drill Chuck Arbor	\$22.00	
1 x C290 - C290 Heavy Duty Drill Chuck - Keyed Type	\$99.00	
Normal Price (Inc):	\$7.150.00	

ORDER CODE:	K008
MODEL:	AL-336 Package Deal
Swing Over Bed (mm):	300
Distance Between Centres (mm):	900
Spindle Bore (mm):	38
Swing In Gap (mm):	450
Swing Over Cross-slide (mm):	180
Digital Readout System Fitted:	Optional
Quick Change Toolpost Fitted:	Optional
Leadscrew Covers Fitted:	~
Taper Turning Attachment:	~
Coolant System:	Yes
Tool Height To Suit (mm):	12
Centre Height (mm):	150
Spindle Nose Size or Type:	D1-4 Camlock
Bed Width (mm):	180
Headstock Spindle Taper (MT):	5
Tailstock Taper (MT):	3
Cross Slide Travel (mm):	170
Compound Slide Travel (mm):	75
Leadscrew Type:	Imperial
Metric Cross Feed (X-Axis) (mm/rev):	~
Imperial Cross Feed (X-Axis) (inch/rev):	0.009 - 0.236
Metric Longitudinal Feed (Z-Axis) (mm/rev):	~
Imperial Longitudinal Feed (Z-Axis) (inch/rev):	0.04 - 1.22
Metric Thread Steps & Pitch (No. / mm):	32 (0.4 - 7)
Imperial Thread Steps & TPI (No. / TPI):	36 (4 - 60)
3 Jaw Chuck Diameter (mm):	160
4 Jaw Chuck Diameter (mm):	200
Spindle Steps / Speeds (No. / rpm):	18 (65 - 1810)
Motor Power (kW / hp):	1.5 / 2
Voltage / Amperage (V / amp):	240 / 10
Nett Weight (kg):	595

Description

The AL-336 high quality centre lathe with a turning capacity of $\emptyset 300 \times 900$ mm is well known in the industry for its metal turning capabilities & is suitable for the model engineer or general maintenance workshops.

Featuring an induction hardened vee bedways are precision ground that allows the saddle to smoothly slide over it, full gear driven spindle speeds ranging from 65 - 1810rpm are selectable via the gear selector levers that are accessible from the front of headstock for your



sales@machineryhouse.com.au www.machineryhouse.com.au

Product Brochure For K008

convenience & certainly makes this lathe package well sort after.

The 2hp single phase 240V motor is ample power to drive the 3 & 4 jaw chucks, auto feed & screw cutting thread system and the adjustable taper roller spindle bearings ensures accuracy & smooth operation even when under cutting load. A great range of cross, longitudinal feed speeds & metric & imperial screw cutting threads are easy accessible & selected via the separate gearbox located underneath the headstock for your convenience.

Supplied with a large range of standard accessories including a 150mm 3 jaw self centring chuck, 200mm 4 jaw independent chuck with D1-4 camlock for quick change over, face plate, spindle safety foot brake, chuck guard with safety interlock switch, guarded leadscrew cover, thread chasing dial, rear splash guard, coolant pump system, work light, fixed & traveling steadies & that rounds up most of the great features on this fantastic centre lathe. The floor stand is equipped with a slide out swarf tray that makes it very easy to clean down and remove your waste material swarf.

Features

- Gear drive headstock for quick change of spindle speeds
- Precision 'V'-beds are hardened and ground, incorporating a rigid webbed casting
- Slide out swarf tray from front of machine
- Low voltage work light
- Foot operated spindle brake with safety cut out switch Change gears for metric and imperial thread cutting Oil sight glass for head stock and gearbox Adjustable taper roller bearings support the spindle

- 18 spindle speeds from 65 to 1810rpm
- Inching button is incorporated on the control panel for convenient spindle speed selection
- Enclosed quick action gearbox for thread cutting and auto feeding
- Powered longitudinal and cross feeds
- D1-4 camlock spindle for quick chuck changes and safe reverse direction turning. ISO standard
- Removable gap bed-way for larger diameter jobs
- Dual calibrated dials (except for saddle hand-wheel)
- Chuck & change gear guards are fitted with micro switches

Includes

- Turning tool kit (L450)
- Threading tool kit (L456)
- Parting tool kit (L464)
- Live centre (C052)
- Keyed drill chuck (C290)
- Drill chuck arbour (D44A)
- 3-jaw chuck with reverse jaws
- 4-jaw chuck
- Face plate
- Fixed steady
- Travelling steady
- Coolant system
- Change gears
- Dead centres
- Thread-chasing dial
- Safety chuck guard
- Work light
- Stand
- Foot brake
- Rear splash guard & slide out swarf tray
- Tool box
- Instruction booklet



Sydney: (02) 9890 9111 Brisbane: (07) 3715 2200 Melbourne: (03) 9212 4422 Perth: (08) 9373 9999

sales@machineryhouse.com.au www.machineryhouse.com.au

Specific Features



AL-336 Lathe



Headstock



Metric Thread Chart



Feed Charts



Thread Chase-Indicator Table



18 Spindle speeds 65-1810rpm



Chuck Guard With Safety Micro Switch



Saddle Right View



Saddle Control



Feed Engagement Lever



Thread Chasing Dial



Forward Reverse Spindle Lever




Toolpost



Compound Slide



Swivel Compound Slide



Compund Slide Hand Wheel



Sydney: (02) 9890 9111 Brisbane: (07) 3715 2200 Melbourne: (03) 9212 4422 Perth: (08) 9373 9999

sales@machineryhouse.com.au www.machineryhouse.com.au



Crossslide Hand Wheel



Saddle Hand Wheel



Lamp and Coolant Hose



3 Point Fixed Steady



2 Point Travelling Steady



Tailstock



Tailstock Quill



Tailstock Hand Wheel



Induction Hardened Bedways



12mm Lathe Toolset



12mm Lathe Threading



12mm Lathe Parting Tool



3MT Live Centre



16mm Drill Chuck



Arbour



Sydney: (02) 9890 9111 Brisbane: (07) 3715 2200 Melbourne: (03) 9212 4422 Perth: (08) 9373 9999

sales@machineryhouse.com.au www.machineryhouse.com.au

Recommended Accessories

L682D

Centre Lathe

D695

3-Axis Optimum Digital Readout Counter - 1µm

D694

1500mm Optimum Magnetic Digital Readout Scale

D5210

220mm Sino Digital Readout Scale









D5229

920mm Sino Digital Readout

D5249

Scale - Backing Plate & Cover

D5204

Sino Digital Readout Lathe Mounting Bracket Kit

P235

Coolant Pump & Tank











sales@machineryhouse.com.au www.machineryhouse.com.au

Product Brochure For K008

L292

Quick Change Toolpost

L295

Quick Change Toolpost

L277

Vertical Mill Slide

C980

5C Collet Lathe Adaptor











L015
Right Hand Turning Tool Holder

L016 Left Hand Turning Tool Holder

L0099 Lathe Turning Tool Kit - 7 piece Insert Type

L450 Lathe Turning Tool Kit - 3 piece Insert Type









L456 Lathe Threading Tool Kit - Insert Type

L464 Professional Lathe Parting Tool Kit - Insert Type

L073
Parting Tool Holder - Suits 1/2"
HSS Tool Bit

L076 Knurling Tool Holder Kit











sales@machineryhouse.com.au www.machineryhouse.com.au

Product Brochure For K008

C052

3MT Live Centre

C045

3MT Pipe Centre - 70° Cone

C290

Heavy Duty Drill Chuck - Keyed

D443A

3MT x JT3 Drill Chuck Arbor



D1272

Metric Precision HSS Drill Set -25 Piece

D1282

Imperial Precision HSS Drill Set - 29 Piece

D126

Metric Precision HSS Drill Set - 170 Pieces

S090A

Soluble Metal Cutting Fluid - 1 Litre









S090

Soluble Metal Cutting Fluid - 5 Litre

S076

Cutting Tool Lubricant Fluid - 500ml

S077

Drilling, Tapping & Cutting Tool Lubricant Spray - 400g

S075

Cutting Tool Lubricant Paste - 200g











Sydney: (02) 9890 9111 Brisbane: (07) 3715 2200 Melbourne: (03) 9212 4422 Perth: (08) 9373 9999

sales@machineryhouse.com.au www.machineryhouse.com.au

S074

Cutting Tool Lubricant Paste - 500a



Lathe Leadscrew Cover Kit

G659

Lathe Leadscrew Cover Kit -


L3455

Professional Sheet Metal Fabrication Book









L341

Fitting and Machining Technical Book

L300


Magnetic Swarf Remover

M9991

Magnetic Floor Sweeper

M800

Rubber Mat - Anti-Fatigue









M805

Rubber Mat - Anti-Fatigue

O000


SpillFix Universal Organic Absorbent

O000A

Natural Zeolite Absorbent

O043

Rust & Corrosion Preventive - Penetrant & Lubrication











sales@machineryhouse.com.au www.machineryhouse.com.au

Product Brochure For K008

O042

General Purpose Lubricant & Corrosion Inhibitor

O040

Rust & Corrosion Preventive - Penetrant & Lubrication

O044

Rust & Corrosion Preventive - Penetrant & Lubrication





