

Sydney: (02) 9890 9111 Brisbane: (07) 3715 2200 Melbourne: (03) 9212 4422 Perth: (08) 9373 9999

sales@machineryhouse.com.au

Inc GST

www.machineryhouse.com.au

Product Brochure For K149

TU-3008G-20M - Opti-Turn Lathe & Mill Drill Combination Package Deal

300 x 700mm Included BF-20AV Mill Head



<u>OPTIMUM</u>°





Ex GST

\$4,700.00 \$5,170.00

1 x L691 - TU-3008G Opti-Turn Bench Lathe 1 x M647 - BF-20AV Opti-Mill Head Attachme	\$4,279.00 nt - Geare \$1 8,15500
Normal Price (I	nc): \$5,434.00
ORDER CODE:	K149
MODEL:	TU-3008G-20M
KIT Includes:	TU-3008G & BF-20AV
Lathe Specifications: LAT	THE SPECIFICATIONS
Tool Height To Suit (mm):	16
Distance Between Centres (mm):	700
Swing Over Bed (mm):	300
Swing Over Cross Slide (mm):	190
Centre Height (mm):	150
Spindle Bore (mm):	38
Spindle Nose Type:	D1-4
Bed Width (mm):	180
Headstock Taper (MT):	5
Tailstock Taper (MT):	3
Cross Slide Travel (mm):	150
Compound Slide Travel (mm):	65
Leadscrew:	Metric
Longitudinal Feed (Z-Axis) (mm/rev):	0.085 - 0.83
Cross Feed (X-Axis):	0.01 ~0.10
Metric Thread Range (mm):	0.2 - 3.5
Imperial Thread Range (TPI):	8 - 56"
Three Jaw Chuck Size (mm):	160
Four Jaw Chuck Size:	Optional
Spindle Speeds (No. / rpm):	12 (125 - 2400)
Motor Power - Lathe (kW / hp):	1.5 / 2
Voltage / Amperage - Lathe (V / amp):	240 / 10
Mill Specifications: N	/ILL SPECIFICATIONS
Spindle Taper (MT):	3
Column Type:	Dovetail
Swivel Head (Left ~ Right) (± Deg):	±90
Vertical Travel (Z-Axis) (mm):	280
Drilling Capacity (mm):	16
End Milling Capacity (mm):	20
Face Milling Capacity (mm):	63
Spindle Speeds Vertical (No. / rpm):	Variable (90-3000)
Motor Power - Mill (kW / hp):	0.85 / 1.13
Voltage / Amperage - Mill (V / amp):	240 / 10
Nett Weight (kg):	383

Description

TU-3008G-20M Combination Lathe & Mill-Drill consist of TU-3008G bench lathe & BF-20AV mill head

This new TU-3008G model geared head lathe of very modern design has many convenient facilities ideal for the enthusiastic model engineer for small component manufacturer. A very rigid 180mm cast iron bed width, induction hardened and ground slideways gives a high level of precision turning. The lathe capacity is 700mm between the centres and 300mm swing over the bed and with a generous 38mm spindle bore allowing larger stock to be placed through the headstock. The workhorse that drives this lathe has an upgraded powerful 2hp (1.5kW) motor providing smooth running.



Sydney: (02) 9890 9111 Brisbane: (07) 3715 2200 Melbourne: (03) 9212 4422 Perth: (08) 9373 9999

Product Brochure For K149

sales@machineryhouse.com.au www.machineryhouse.com.au

Other very useful features included are cross and longitudinal power feeds that's not normally found of small conventional lathes, quick lock tailstock and both metric and imperial thread cutting, ranging from 8-56 tpi or 0.2-3.5mm pitch. Also included are a 4-way indexing tool post with 16mm tool shank capacity, fine adjustment on the tailstock for taper turning and the rear splash guard. A 160mm 3-jaw chuck with reverse jaws is also supplied.

Features

- LATHE: TU-3008G
- Geared headstock for quick change of 12 spindle speeds 125-2400rpm Ribbed prism bed made of grey cast iron Inductively hardened and ground bed guideways Automatic cross & longitudinal power feeds Spindle nose accuracy 0.009mm

- 3 Jaw chuck running accuracy 0.04mm D1-4 camlock spindle for quick chuck changes .
- Forward & reverse spindle direction switch
- Oils sight glass on head-stock & gearbox Change gears for metric and imperial thread cutting
- Enclosed feed and threading gearbox Belt cover with tamper proof safety micro switch
- Heavy duty rotating safety chuck guard with micro switch
- Sliding tool post safety guard
- Cross slide and bed length designed to adapt Optimum DRO scales
- MILL: BF-20AV
- Electronic infinitely variable speed ٠
- 3MT spindle taper Dovetail vertical Z-Axis
- Digital readout speed display
- Work light mounted underneath mill head
- Digital depth display with zero reset for quill Tilting head to \pm 90° from vertical
- 2 speed gearbox (high / low) drive Forward and reverse spindle switch
- Scale collars for all Axis are adjustable
- Adjustable dovetail slideway on Z-Axis
- Adjustable drill length stop • Metric dial graduations •
- Note: The lathe rear splash tray is required to be removed to fit Mill Head Attachment.

Includes

- LATHE: TU-3008G
- 160mm 3 jaw chuck with reverse jaws
- Change gears for metric & Imperial thread cutting
- Chuck guard
- Toolpost guard
- 2 dead centres
- 3-jaw chuck with reversible jaws
- Swarf drip tray .
- Rear splash guard •
- MILL: BF-20AV
- 3MT x JT6 drill chuck arbor
- Safety cutter guard
- Bracket kit for optional digital readout.



Sydney: (02) 9890 9111 Brisbane: (07) 3715 2200 Melbourne: (03) 9212 4422 Perth: (08) 9373 9999

sales@machineryhouse.com.au www.machineryhouse.com.au

Specific Features



Front View





Right View with Mill Table Ready



Front View with Mill Table Ready



Left View with Mill Table Ready



Mill Head Left View



Shown on Optional Stand Left View Shown on Optional Stand with Mill Table Ready Shown on Optional Stand with Mill Table Ready Front View Shown on Optional Stand with Mill Table Ready Left View



Front View with Mill Head Tilted



Mill Head Right View





Right View with Mill Head Tilted



Shown on Optional Stand Right View Shown on Optional Stand Front View





Mill Head Rear View









Sydney: (02) 9890 9111 Brisbane: (07) 3715 2200 Melbourne: (03) 9212 4422 Perth: (08) 9373 9999

sales@machineryhouse.com.au www.machineryhouse.com.au



Shown on Optional Stand with Mill Table Ready Rear View



Shown with Optional Stand L690 Top View



Headstock Controls



Spindle Direction and Emergency Stop Switches On Off Switch



Lathe



Shown with Optional Stand L690 Left View



Spindle Speed Levers and Speed Chart Headstock Controls



Top View



Safety Chuck Guard





Through Spindle



Front View



Safety Chuck Guard Open Position



Top View Saddle and Chuck



4 Way Toolpost



Sydney: (02) 9890 9111 Brisbane: (07) 3715 2200 Melbourne: (03) 9212 4422 Perth: (08) 9373 9999

sales@machineryhouse.com.au www.machineryhouse.com.au




Saddle Left View



Safety Cutter Guard Left



Saddle Front View



Safety Cutter Guard Right



Thread Chasing Dial





Saddle Right View



Safety Cutter Guard Tilted Down



Saddle Handwheel Graduations



Tailstock Quill Graduations



Saddle Rear View



Feed and Thread Engagement Levers



Compound Slide Hand Wheel



Tailstock Horizontal Adjustment



Swivel Compound Slide



Cross Feed Hand Wheel Graduations Tailstock



Sydney: (02) 9890 9111 Brisbane: (07) 3715 2200 Melbourne: (03) 9212 4422 Perth: (08) 9373 9999

sales@machineryhouse.com.au www.machineryhouse.com.au



Tailstock Hand Wheel



Change Gears



Digital Readout For Quill Depth



Quill Handle



Ground and Hardened Bed



Parts Included



Control Panel



High Low Handle





Mill Head



Quill Fine Adjustment



Head Height Scale



Slides Ready For Mounting of DRO Scales Mounting Point for Optional Milling Head



Safety Cutter Guard



Drawbar



Head Height Adjustment Handle



Sydney: (02) 9890 9111 Brisbane: (07) 3715 2200 Melbourne: (03) 9212 4422 Perth: (08) 9373 9999

sales@machineryhouse.com.au www.machineryhouse.com.au



Tilt Head Adjustment



Dovetail Column

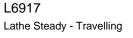


Light

Recommended Accessories

L690 Lathe Stand

C252 4 Jaw Independent Lathe Chuck



L6916 Lathe Steady - Fixed









D695 3-Axis Optimum Digital Readout Counter - 1µm





L017 Right Hand Turning Tool Holder

L018 Left Hand Turning Tool Holder





L0077 Lathe Turning Tool Kit - 7 piece Insert Type

L451 Lathe Turning Tool Kit - 3 piece Insert Type

L457 Lathe Threading Tool Kit - Insert Туре

L465 Professional Lathe Parting Tool Kit - Insert Type









C0945 Clamp Kit 58 piece - Workshop Series

D442A 2MT x JT3 Drill Chuck Arbor D1272 Metric Precision HSS Drill Set -25 Piece

D1282

Imperial Precision HSS Drill Set - 2'9 Piece








L076 Knurling Tool Holder Kit



D126 Metric Precision HSS Drill Set -170 Pieces

C050 2MT Live Centre



P235 Coolant Pump & Tank







Sydney: (02) 9890 9111 Brisbane: (07) 3715 2200 Melbourne: (03) 9212 4422 Perth: (08) 9373 9999


sales@machineryhouse.com.au www.machineryhouse.com.au




Sydney: (02) 9890 9111 Brisbane: (07) 3715 2200 Melbourne: (03) 9212 4422 Perth: (08) 9373 9999

sales@machineryhouse.com.au www.machineryhouse.com.au

L341 Fitting and Machining Technical Book L3455 Professional Sheet Metal Fabrication Book L280 Quick Change Toolpost L280A Quick Change Toolpost Holder -Std









L277 Vertical Mill Slide

M9991 Magnetic Floor Sweeper

L300 Magnetic Swarf Remover

M800 Rubber Mat - Anti-Fatigue






S090A





M805 Rubber Mat - Anti-Fatigue





Soluble Metal Cutting Fluid - 1 Litre

S090 Soluble Metal Cutting Fluid - 5 Litre



S076 Cutting Tool Lubricant Fluid -500ml





Sydney: (02) 9890 9111 Brisbane: (07) 3715 2200 Melbourne: (03) 9212 4422 Perth: (08) 9373 9999

Product Brochure For K149

sales@machineryhouse.com.au www.machineryhouse.com.au

S077

Drilling, Tapping & Cutting Tool Lubricant Spray - 400g S075 Cutting Tool Lubricant Paste -200g S074 Cutting Tool Lubricant Paste -500g D7142

2-Axis Digital Readout Counter -1µm or 5µm



Excession by the second second





D720C 200mm Easson Digital Readout Scale

D728 600mm Easson Digital Readout Scale

C134 3MT Collet

C926 Collet & Chuck Set - 20 Piece









C922B Collet & Chuck Set - 8 Piece

C090 Clamp Kit 58 piece - Workshop Series C0948 Mini Clamp Kit 10 piece -Workshop Series M3301 Metric HSS Slot Drill & End Mill Set - 10 Piece











M3321 Imperial HSS Slot Drill & End Mill Set - 10 Piece M182 Precision Boring Head Kit M192 Boring Head Shank







Perth: (08) 9373 9999 sales@machineryhouse.com.au www.machineryhouse.com.au M180 Boring Bar Set - 9 piece

Sydney: (02) 9890 9111 Brisbane: (07) 3715 2200 Melbourne: (03) 9212 4422



M250 Parallel Set - 8 Piece

M530 Universal Milling Kit - 4 Piece

M528 Face Mill 90° - Positive Rake

L066 KYOCERA Carbide Inserts -Milling









V004 Cast Iron Vee Block

R001 Rotary Table R005 Vertex Rotary Table

R0014 Tilting Rotary Table









Sydney: (02) 9890 9111 Brisbane: (07) 3715 2200 Melbourne: (03) 9212 4422 Perth: (08) 9373 9999

sales@machineryhouse.com.au www.machineryhouse.com.au

O000 SpillFix Universal Organic Absorbent O000A Natural Zeolite Absorbent O043 Rust & Corrosion Preventive -Penetrant & Lubrication











O040 Rust & Corrosion Preventive -Penetrant & Lubrication



O044 Rust & Corrosion Preventive -Penetrant & Lubrication

