

Sydney: (02) 9890 9111 Brisbane: (07) 3715 2200 Melbourne: (03) 9212 4422 Perth: (08) 9373 9999

sales@machineryhouse.com.au www.machineryhouse.com.au

Inc GST

### Product Brochure For C4650

# Powermax125 - Plasma Cutter

Clean Cut 38 mm - Cut Speed 500 mm/min / 44 mm - Cut Speed 250 mm/min

Severance (hand cutting) 57mm - Cut Speed 125 mm/min



\$14,900.00	\$16,390.00
ORDER CODE:	C4650
MODEL:	Powermax125
Part Number:	~
Cutting Capacity - Steel (mm):	44 mm @ 250 mm/min
Cutting Capacity - Aluminium (mm):	~
Voltage / Amperage (V / amp):	415 / 36
Recommended Plug (amp):	36
Duty Cycle:	100% @ 125Amps
Current Range (amp):	30-125
Air Pressure Required (PSI):	85
Air Flow Capacity Required (L/min /Bar):	260 / 5.9
Recommended Generator KVA (kVA):	53.6
Dimensions (mm):	592 x 274 x 508
Nett Weight (kg):	48.9

**Special Order** 

Ex GST



#### Description

Delivering maximum power and performance for air plasma, the Powermax125® plasma system cuts thick metals fast. Able to make short work of the toughest cutting and gouging jobs, the system offers a 100% duty cycle, a 25 mm mechanized pierce capability, and fast gouging metal removal. It also gives you the latest technological innovations, such as Smart Sense™ technology to automatically adjust the gas pressure.

#### **Features**

- Finish jobs faster with cut speeds one and a half times greater than oxyfuel on 12 mm (1/2") mild steel ٠
- Superior cut and gouge quality let you spend less time on grinding and edge preparation
- 100% duty cycle maximizes your cutting time No need to change the air pressure Smart Sense™ technology ensures that it is always correctly set
- SpringStart<sup>™</sup> technology ensures consistent starting and a more reliable torch
- Drag cut at full output with a patented shield that reduces dross buildup for smoother cutting
- Consumable life up to four times longer than other systems in this amperage range
- Electrode end-of-life detection protects the torch and workpiece from damage by automatically stopping power when the electrode is overused

#### Includes

- Powermax125 Power Source
- 7.6 metre Duramax Lock 85° Plasma Torch
- 7.6 metre Earth Lead
- Instruction Manual



### Product Brochure For C4650

Sydney: (02) 9890 9111 Brisbane: (07) 3715 2200 Melbourne: (03) 9212 4422 Perth: (08) 9373 9999

sales@machineryhouse.com.au www.machineryhouse.com.au

### **Specific Features**

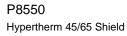


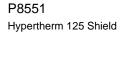


In Use

#### **Recommended Accessories**

P8064 Hypertherm Hand Torch





P859 Hypertherm 30-125A Retaining Cap









P852 Hypertherm 45A Nozzle

P851 Hypertherm 65A Nozzle

P850 Hypertherm 125A Nozzle

P849 Hypertherm 30-125A Electrode





## Product Brochure For C4650

P857 Hypertherm 125A Swirl Ring P856 Hypertherm FineCut Only Shield P853 Hypertherm FineCut Only Nozzle P858 Hypertherm FineCut Only Swirl Ring





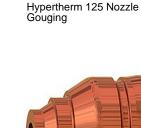





Hypertherm 125 Retaining Ring FlushCut

P8552 Hypertherm 125 Shield Max Removal Gouging

P8553 Hypertherm 125 Shield Max Control Gouging



P8530



P8590



P8591 Hypertherm 125 Retaining Cap FlushCut

P8531 Hypertherm 125 Nozzle-Shield FlushCut P8580 Hypertherm 125 Swirl Ring FlushCut









sales@machineryhouse.com.au www.machineryhouse.com.au