

Sydney: (02) 9890 9111 Brisbane: (07) 3715 2200 Melbourne: (03) 9212 4422 Perth: (08) 9373 9999

sales@machineryhouse.com.au www.machineryhouse.com.au

### Product Brochure For L646D

# TM-33170HDX - Heavy Duty Centre Lathe - BIG BORE

Ø860 x 4310mm Turning Capacity - Ø158mm Spindle Bore Includes Digital Readout System





Ex GST	Inc GST
\$99,950.00	\$109,945.00

, , , , ,	,
ORDER CODE:	L646D
MODEL:	TM-33170HDX
Swing Over Bed (mm):	860
Distance Between Centres (mm):	4310
Spindle Bore (mm):	158 (Optional 238)
Swing In Gap (mm):	1000
Swing Over Cross-slide (mm):	620
Digital Readout System Fitted:	Yes
Quick Change Toolpost Fitted:	Optional
Leadscrew Covers Fitted:	~
Taper Turning Attachment:	Optional
Coolant System:	Yes
Tool Height To Suit (mm):	32
Centre Height (mm):	430
Spindle Nose Size or Type:	A2-11
Bed Width (mm):	510
Headstock Spindle Taper (MT):	7
Tailstock Taper (MT):	6
Cross Slide Travel (mm):	480
Compound Slide Travel (mm):	330
Leadscrew Type:	Metric
Metric Cross Feed (X-Axis) (mm/rev):	0.025 - 0.35
Imperial Cross Feed (X-Axis) (inch/rev):	~
Metric Longitudinal Feed (Z-Axis) (mm/rev):	0.05 - 0.7
Imperial Longitudinal Feed (Z-Axis) (inch/rev):	~
Metric Thread Steps & Pitch (No. / mm):	37 (0.8 - 14)
Imperial Thread Steps & TPI (No. / TPI):	36 (2 - 28)
3 Jaw Chuck Diameter (mm):	400
4 Jaw Chuck Diameter (mm):	500
Spindle Steps / Speeds (No. / rpm):	12 (8 - 680)
Motor Power (kW / hp):	15 / 20
Voltage / Amperage (V / amp):	415
Nett Weight (kg):	7600

#### Description

The TM-33170HDX Industrial quality centre lathe is manufactured in Taiwan to a stringent precision engineering high tolerance & superior excellence to cope with the big & heavy jobs. This lathe has a 158mm big bore, 860mm turning capacity with 1000mm in the gap, a massive 510mm wide 3V induction hardened & ground bed-way to cope with all the heavy workloads.

One of the most forgotten & important feature in a quality lathe is the spindle bore support bearings & generally not mentioned or overlooked because they are hidden well within the headstock of the lathe. Not in this case as the TM-33170HDX is equipped with 3 x German quality SKF bearings offering excellent spindle support to handle extreme cutting loads to produce accurate work.

Another reliable feature in this range of precision lathes is the manufacturing process of the bed-ways, it is made up form the highest quality Meehanite® cast iron. The key to the undisputed success of Meehanite® metals is the rigid application of its patented manufacturing process to provide ultimate strength & durability performance.

To sum up this massive centre lathe although huge in every way possible in size & capacity, it is still built to the same high precision quality & ultra-tight tolerances as all the other TM models and importantly will deliver many years of valuable & reliable service.

Please Note:

This lathe can be special custom-built to order allowing you to select (and pay for) only the accessories you need:

Bores available 158 or 238mm Swing available - 860, 960 & 1060mm Centres available - 1810, 2310, 3310, 4310, 5310, 6310, 7310 & 8310mm



Sydney: (02) 9890 9111 Brisbane: (07) 3715 2200 Melbourne: (03) 9212 4422 Perth: (08) 9373 9999

### Product Brochure For L646D

sales@machineryhouse.com.au www.machineryhouse.com.au

#### **Features**

- 2 Axis digital readout system

- 2 Axis digital readout system Triple SKF German made bearings supporting headstock spindle Adjustable taper roller bearings providing spindle accuracy Precision '3V'-bed-way is induction hardened & ground High quality one-piece Meehanite cast base increases rigidity All gears and shafts made from alloy steel and are hardened & ground Overload protection on drive motor and coolant system Universal enclosed gearbox incorporating metric & imperial thread capabilities X & Z axis rapid traverse on the saddle @ 4.0m/min Adjustable 4 position length-stop mechanism for accurate repetitive operation 510mm wide induction hardened heavy duty cast iron bed Removable gap bed allowing work piece to swing up to 1000mm
- Removable gap bed allowing work piece to swing up to 1000mm
- Powered longitudinal and cross feeds One piece cast iron base increases rigidity
- Metric calibrated dials
- 2 speed tailstock geared for large and small drilling bits
- Coolant system with flexible hose enabling operator to manipulate flow direction
- Lubrication pump on saddle oiling slides
- Oil sight glass for head stock and gearbox & apron
- Low voltage halogen work light
- Ball bearing mechanism assists tail stock movement easily
- A2-11 direct spindle mount
- 12 spindle speeds 8-680rpm
- Large 158mm spindle bore, (Option 238mm) 15kW / 20HP 415V main motor

#### Includes

- 2 Axis digital readout system
- 400mm 3-jaw chuck with reversing jaws 500mm 4-jaw chuck
- Faceplate
- Follow Rest
- Steady Rest Fixed and travelling steadies with roller fingers
- Dead centres
- Spindle reducing bush
- Full length rear splash guard Tailstock moving device

#### **Specific Features**



**Right View** 



Left View







**Digital Read Out** 

Spindle Speed Selectors



Sydney: (02) 9890 9111 Brisbane: (07) 3715 2200 Melbourne: (03) 9212 4422 Perth: (08) 9373 9999

sales@machineryhouse.com.au www.machineryhouse.com.au



**Thread Charts** 



Fixed & Travelling Steadies



Spindle Speeds



Removeable Gap Bed



Universal Enclosed Gearbox





Saddle Control



Saddle Feed Controls



Safety Chuck Guard



Saddle Front View




Saddle Switch Board



Leadscrew and Feedscrew Support Recovered



Saddle Right View



Saddle Hand Wheel



Thread Chasing Dial

Compound Slide



Sydney: (02) 9890 9111 Brisbane: (07) 3715 2200 Melbourne: (03) 9212 4422 Perth: (08) 9373 9999

sales@machineryhouse.com.au www.machineryhouse.com.au



Longitudinal Feed Knockout System



Compound Slide Hand Wheel




Cross Slide Hand Wheel



Swivel Compound Slide



Tailstock



Tailstock Quill



Tailstock Moving Device Rear View Tailstock Moving Device Locked Position Foot Brake tmp912535803





Tailstock Rear View





V Bed



Sydney: (02) 9890 9111 Brisbane: (07) 3715 2200 Melbourne: (03) 9212 4422 Perth: (08) 9373 9999

sales@machineryhouse.com.au www.machineryhouse.com.au

#### **Recommended Accessories**

L298 Quick Change Toolpost D1272 Metric Precision HSS Drill Set -25 Piece D1282 Imperial Precision HSS Drill Set - 29 Piece D126 Metric Precision HSS Drill Set -170 Pieces









D119 Metric 2MT HSS Drill Set

C290 Heavy Duty Drill Chuck - Keyed Type

C294 Industrial Drill Chuck - Keyless Type

D454A 4MT x JT3 Drill Chuck Arbor












D425 Drill Sleeve - Morse Taper D424 Drill Sleeve - Morse Taper D422 Drill Sleeve - Morse Taper S090A Soluble Metal Cutting Fluid - 1 Litre







S090 Soluble Metal Cutting Fluid - 5 Litre



S077 Drilling, Tapping & Cutting Tool Lubricant Spray - 400g S075 Cutting Tool Lubricant Paste -200g





S091

Litre



A constraint of the second sec

S074 Cutting Tool Lubricant Paste -500g





Soluble Metal Cutting Fluid - 20



A358A Chuck Hook







Sydney: (02) 9890 9111 Brisbane: (07) 3715 2200 Melbourne: (03) 9212 4422 Perth: (08) 9373 9999

sales@machineryhouse.com.au www.machineryhouse.com.au


## Product Brochure For L646D

L300 Magnetic Swarf Remover

M9991 Magnetic Floor Sweeper M800 Rubber Mat - Anti-Fatigue M805 Rubber Mat - Anti-Fatigue







O000 SpillFix Universal Organic Absorbent



Natural Zeolite Absorbent

O000A



POWERFUL RUST & CORROSION PROTECTION O042

General Purpose Lubricant & Corrosion Inhibitor







O044 Rust & Corrosion Preventive -Penetrant & Lubrication

