

Sydney: (02) 9890 9111 Brisbane: (07) 3715 2200 Melbourne: (03) 9212 4422 Perth: (08) 9373 9999

sales@machineryhouse.com.au www.machineryhouse.com.au

## CL-560 - Centre Lathe

Ø560 x 1500mm Turning Capacity - Ø105mm Spindle Bore Includes Digital Readout System, Quick Change Toolpost, Taper Turning Attachment & Auto Slide-way Lubrication













#### **Ex GST** Inc GST \$22,450.00 \$24,695.00

ORDER CODE:	L610D
MODEL:	CL-560
Swing Over Bed (mm):	560
Distance Between Centres (mm):	1500
Spindle Bore (mm):	105
Swing In Gap (mm):	785
Swing Over Cross-slide (mm):	355
Digital Readout System Fitted:	Yes
Quick Change Toolpost Fitted:	Yes
Leadscrew Covers Fitted:	Yes
Taper Turning Attachment:	Yes
Coolant System:	Yes
Tool Height To Suit (mm):	25
Centre Height (mm):	280
Spindle Nose Size or Type:	D1-8 Camlock
Bed Width (mm):	350
Headstock Spindle Taper (MT):	7
Tailstock Taper (MT):	5
Cross Slide Travel (mm):	316
Compound Slide Travel (mm):	130
Leadscrew Type:	Metric
Metric Cross Feed (X-Axis) (mm/rev):	0.020-0.573
Imperial Cross Feed (X-Axis) (inch/rev):	~
Metric Longitudinal Feed (Z-Axis) (mm/rev):	0.059-1.646
Imperial Longitudinal Feed (Z-Axis) (inch/rev):	~
Metric Thread Steps & Pitch (No. / mm):	47 (0.2 - 14)
Imperial Thread Steps & TPI (No. / TPI):	60 (2 - 112)
3 Jaw Chuck Diameter (mm):	320
4 Jaw Chuck Diameter (mm):	400
Spindle Steps / Speeds (No. / rpm):	12 (20 - 1600)
Motor Power (kW / hp):	7.5 / 10
Voltage / Amperage (V / amp):	415
Nett Weight (kg):	2700

## **Features**

- 2 axis digital readout system
- Quick change toolpost Large 105mm spindle bore
- Taper turning attachment fitted to saddle
- Automatic lubrication pump oiling slides
- Triple bearings supporting headstock spindle
- Adjustable taper roller bearings providing spindle accuracy
- Precision 'V'-beds & headstock gears are all hardened & ground
- One piece cast iron base increases rigidity
- Overload protection on drive motor and coolant system
- Universal enclosed gearbox incorporating metric & imperial thread capabilities Inching button incorporated on the control panel for convenient spindle speed selection
- Foot operated spindle brake with safety cut out switch
- 350mm wide induction hardened heavy duty cast iron bed
- Removable gap bed allowing workpiece to swing up to 785mm
- Chuck guard fitted with safety micro switch
- Powered longitudinal and cross feeds
- Adjustable 5 position length-stop mechanism for accurate repetitive operation
- Micro adjustable saddle stop
- Dual calibrated cross feed dial incorporating metric & imperial graduations Coolant system with flexible hose enabling operator to manipulate flow direction



Sydney: (02) 9890 9111 Brisbane: (07) 3715 2200 Melbourne: (03) 9212 4422 Perth: (08) 9373 9999

sales@machineryhouse.com.au www.machineryhouse.com.au

## Product Brochure For L610D

- Oil level sight glass for headstock and gearbox
- Low voltage halogen work light D1-8 camlock spindle for quick chuck removal 12 spindle speeds from 20-1600rpm
- 7.5kW / 10HP 415V main motor

#### Includes

- 2 axis digital readout system
  Taper turning attachment
  Quick change toolpost
  Auto lubrication pump for slides
  Concertina leadscrew covers
  320mm 3-jaw chuck with reverse jaws
  400mm 4-jaw chuck
  450m face plate
  Fixed steady with roller bearings
  Travelling steady with brass guides
  Dead centres
  Thread chasing dial
  Foot brake

- Foot brake Coolant system
- LED Work light
- Rear splash guard
- Spindle reducing bush

#### **Specific Features**







Right View

Left View

2 Axis Digital Readout

Safety Chuck Guard











**Head Stock Controls** 

Speed Selections Levers and Feed Levers

Feed Chart

Feed Levers



Sydney: (02) 9890 9111 Brisbane: (07) 3715 2200 Melbourne: (03) 9212 4422 Perth: (08) 9373 9999


sales@machineryhouse.com.au www.machineryhouse.com.au



**Automatic Lubrication System** 



105mm Spindle Bore



Removable Gap Bedway



Hardened and Ground Bed



**Taper Turning Attachment** 



Taper Turning Attachment Rear View Taper Turning Attachment Close Up Saddle Front View







Saddle Right View




LED Worklight and Coolant Hose




LED Worklight Close up



Fixed Steady with Roller Guides



Travelling Steady with Roller Guides Leadscrew Covers





Quick Change Toolpost



Saddle Safety Guard



Sydney: (02) 9890 9111 Brisbane: (07) 3715 2200 Melbourne: (03) 9212 4422 Perth: (08) 9373 9999

sales@machineryhouse.com.au www.machineryhouse.com.au



Saddle Safety Guard Shown Open Compound Slide





5 Position Adjustable Length Stop



Spindle Engagement Lever



Thread Chasing Dial



Compound Angle Slide



Saddle Controls



Saddle Dial



Compound Slide Dial



Cross Feed Dial in Metric Mode



Cross Feed Dial in Imperial Mode



Tailstock



Tailstock Quill Graduations



Tailstock Dial



Tailstock with Horizontal Adjustment Contrrol Panel





Sydney: (02) 9890 9111 Brisbane: (07) 3715 2200 Melbourne: (03) 9212 4422 Perth: (08) 9373 9999

sales@machineryhouse.com.au www.machineryhouse.com.au





**Recommended Accessories** 

L048 Right Hand Turning Tool Holder L049 Left Hand Turning Tool Holder L041 Right Hand Turning Tool Holder

L042 Left Hand Turning Tool Holder









L453 Lathe Turning Tool Kit - 3 piece Insert Type L459 Lathe Threading Tool Kit - Insert Type

L467 Professional Lathe Parting Tool Kit - Insert Type C046 4MT Pipe Centre - 70º Cone











Sydney: (02) 9890 9111 Brisbane: (07) 3715 2200 Melbourne: (03) 9212 4422 Perth: (08) 9373 9999

sales@machineryhouse.com.au www.machineryhouse.com.au

## Product Brochure For L610D

C290

Heavy Duty Drill Chuck - Keyed Type



Industrial Drill Chuck - Keyless Type

D454A

4MT x JT3 Drill Chuck Arbor

D424

Drill Sleeve - Morse Taper









D422

Drill Sleeve - Morse Taper

D1272

Metric Precision HSS Drill Set - 25 Piece

### D1282

Imperial Precision HSS Drill Set - 29 Piece

#### D126

Metric Precision HSS Drill Set - 170 Pieces









D119

Metric 2MT HSS Drill Set

S090A

Soluble Metal Cutting Fluid - 1 Litre

l Solul

S090

Soluble Metal Cutting Fluid - 5 Litre S076

Cutting Tool Lubricant Fluid - 500ml











Sydney: (02) 9890 9111 Brisbane: (07) 3715 2200 Melbourne: (03) 9212 4422 Perth: (08) 9373 9999

sales@machineryhouse.com.au www.machineryhouse.com.au

## Product Brochure For L610D

S077

Drilling, Tapping & Cutting Tool Lubricant Spray - 400g



Cutting Tool Lubricant Paste -

S074

Cutting Tool Lubricant Paste -

S091

Soluble Metal Cutting Fluid - 20









G660

Lathe Leadscrew Cover Kit

A358 Sky Hook Lifting Device

A358A Chuck Hook

L300

Magnetic Swarf Remover









M9991

Magnetic Floor Sweeper

M800

Rubber Mat - Anti-Fatigue

M805

Rubber Mat - Anti-Fatigue

O000

SpillFix Universal Organic Absorbent











Sydney: (02) 9890 9111 Brisbane: (07) 3715 2200 Melbourne: (03) 9212 4422 Perth: (08) 9373 9999

sales@machineryhouse.com.au www.machineryhouse.com.au

#### O000A

Natural Zeolite Absorbent

### O043

Rust & Corrosion Preventive - Penetrant & Lubrication

#### O042

General Purpose Lubricant & Corrosion Inhibitor

#### O040

Rust & Corrosion Preventive - Penetrant & Lubrication









O044

Rust & Corrosion Preventive - Penetrant & Lubrication

