

Sydney: (02) 9890 9111 Brisbane: (07) 3715 2200 Melbourne: (03) 9212 4422 Perth: (08) 9373 9999

Product Brochure For P9039

sales@machineryhouse.com.au www.machineryhouse.com.au

Inc GST

Swiftcut PRO 3000DD - CNC Plasma Cutting Table

3000 x 1500mm Downdraft Table System

Hypertherm Powermax125 - Cuts up to 25mm Mild Steel Plate



\$54,900.00	\$60,390.00
ORDER CODE:	P9039
MODEL:	Swift-Cut PRO 3000DD
Cutting Table Capacity (mm):	3000 x 1500
Cutting Capacity - Mild Steel (mm):	25
Plasma Cutting Unit:	Powermax 125
Current Output (amp):	30 - 125
Duty Cycle (Typical):	100% @ 125A
Fume Management (Type):	Downdraft System
Cutting Gas (Type):	Air
Plasma Unit Input Voltage (V):	415V
Machine Input voltage:	~
Plasma Unit Input Amperage (amp):	36
Nett Weight (kg):	1400

Ex GST



Description

With a 3000 x 1500mm cutting area, the Swift-Cut PRO 3000 is a feature packed plasma cutting table with the ability and power to cut for as long as required. With a robust steel fully welded frame and free standing operators console, making it ideal for workshops, metal fabricators, educational establishments, designers and artists.

With gantry parking to allow a full sheet to be loaded overhead and a dropped rail for ease of loading, not to mention the simple on-going maintenance, the Swift-Cut PRO 3000 really is the answer to all your cutting needs.

SOFTWARE: Standard Version

- Auto Arc voltage capture and regulation to automatically adjust the cut settings to suit varied material characteristics
- · Program recovery function automates starting part way through a program
- · Sheet Trim function to easily trim off excess skeleton
- G code browser & editor for the novice operator
- G code favourites user customised
 DXF, DWG & JPEG photo import function
 3D part Viewer
- · Advanced importer with ability to re-export and save the filtered DXF
- 5 user assigned reference points for jigs and fixtures
- Sheet rotation function
- Automatic lead in / out of cut paths

- Dry run capability for testing prior to cutting
 Parametric shapes library with over 80 shapes
 Automatic cutting consumable recommendations based on material and thickness
 Manual nesting of parts
 Team viewer software for remote support

SOFTWARE: Advanced Version (Optional Extra) • All of the Standard version features

- Automatic nesting parts for economical sheet usage
 Automatic Part in part nesting Nests parts in scrap areas to fully utilise sheet

HYPERTHERM PLASMA:

Delivering maximum power and performance for air plasma, the Powermax125® plasma system cuts thick metals fast. Able to make short work of the toughest cutting jobs the system offers a 100% duty cycle @ 25 mm mechanized pierce capability

Features



Sydney: (02) 9890 9111 Brisbane: (07) 3715 2200 Melbourne: (03) 9212 4422 Perth: (08) 9373 9999

sales@machineryhouse.com.au www.machineryhouse.com.au

Product Brochure For P9039

- Fully fabricated and welded steel frame
- Downdraft extraction table for efficient control of sparks and fumes (Requires extraction system)
- Dropped rails for ease of loading full sheets
- Gantry parking to allow full sheet to be loaded overhead
- Linear guideways for fast accurate motion
- High speed axis motors with closed loop feedback (encoder) for accuracy and reliability
- Dual motor drive Y-axis
- Rack and pinion drive system 360 Degree Breakaway head eliminates damage to torch and improves safety

- 360 Degree Breakaway head eliminates damage to torch and improves safety Laser guide for easy sheet positioning Free-Standing Operators Console with LCD TOUCHSCREEN control Cut metal up to 25mm thick depending on the Hypertherm Powermax unit selected Soft sense Digital Torch-Height Control (DTHC) Quick response for improved cut quantity and improved torch consumable life. This unique touch sensing is so soft and accurate even the thinnest sheet metal will not deflect while sensing. Dynamic Cut Control (DCC) is available on all Swiftcut PRO machines, This feature enables Software control of cutting amps and air pressure, Error messages, air pressures and critical data from the plasma unit is displayed on Swiftcut control screen for operator convenience, On the fly arc voltage, air pressure and cutting speed control ensures the highest quality cut at all times. INDUSTRY 1st UNIQUE TO SWIFT-CUT **prional Accessories**

Optional Accessories

- SwiftMark marker unit Integrated pneumatic marker. Can be used to automatically mark text, fold lines and centre marks on components prior to profiling to avoid costly second operations. Great for part numbering or serial numbering of parts. Advanced upgrade Swiftcam software upgrade

Specific Features





Pro 3m Made In UK

Console



Head Gantry




Gantry Safety-Cover




Initial Height Sense



Linear Rail Rack-Side



Optional Engraver Shown




Side Rail Head



Product Brochure For P9039

Sydney: (02) 9890 9111 Brisbane: (07) 3715 2200 Melbourne: (03) 9212 4422 Perth: (08) 9373 9999

sales@machineryhouse.com.au www.machineryhouse.com.au





Downdraft Tablet Vent Ports

Downdraft Table Exhaust Chute

Supplied With Powermax125

Recommended Accessories

W2722 Laser & Plasma Cutting Fume Extraction P9056 SwiftCAM Advanced Software Upgrade



C525 Industrial Pilot Air Compressor









C5451 Refrigerated Compressed Air Dryer

P849 Hypertherm 30-125A Electrode P850 Hypertherm 125A Nozzle P851 Hypertherm 65A Nozzle





Product Brochure For P9039

P852 Hypertherm 45A Nozzle

P853 Hypertherm FineCut Only Nozzle

P854 Hypertherm 125A Shield

P855 Hypertherm 45-65A Shield

Sydney: (02) 9890 9111

Perth: (08) 9373 9999

Brisbane: (07) 3715 2200 Melbourne: (03) 9212 4422

sales@machineryhouse.com.au

www.machineryhouse.com.au







P856 Hypertherm FineCut Only Shield

P857 Hypertherm 125A Swirl Ring

P858 Hypertherm FineCut Only Swirl Ring

Hypertherm 30-125A Retaining Cap









AP0001

Air filter element - Internal filter Powermax

AP0006 Hypertherm O-Ring AP0007 Hypertherm O-Ring Lube

P8081 Hypertherm Eliminizer Filter -Replacement filter element







P859





